Phase 3 Lesson 7

Lesson 🏠

How Can You Help Care for Water Resources

land

www.landi.con

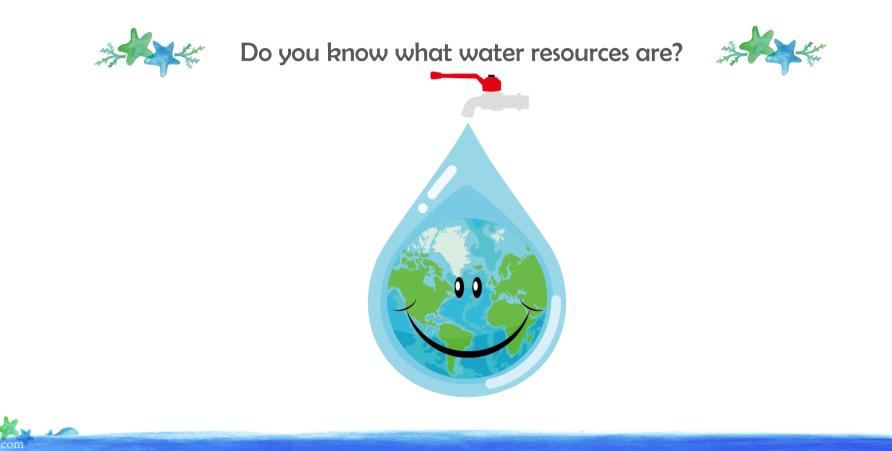
int line

Let's learn about saving the water resources.

Part 1



Warm up








Learn the words.









Learn the words.



water recycling







Learn the words.



Lesson 7

water recycling

Water recycling can help us reduce water wastage.





vww.landi.com

Focus on

Learn the words.









Learn the words.



water resources







Learn the words.





water resources

Water resources are very important to every country.





Learn the words.



What's the problem with the water?









Learn the words.











Learn the words.





polluted

The water near the factory is badly polluted now.

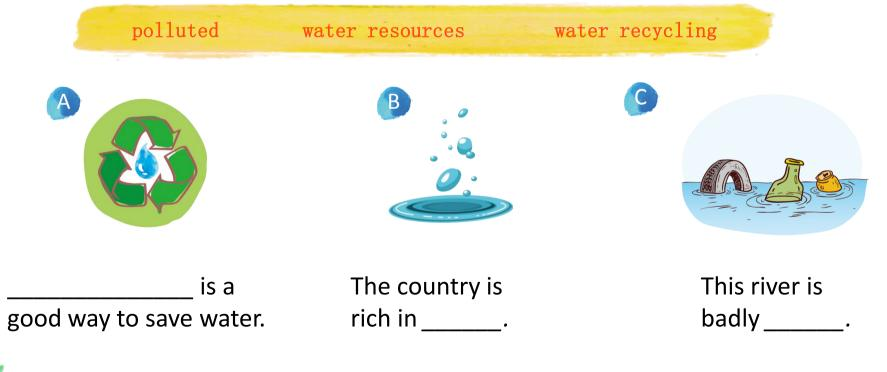







Fill in the blanks according to the pictures.











www.landi.com

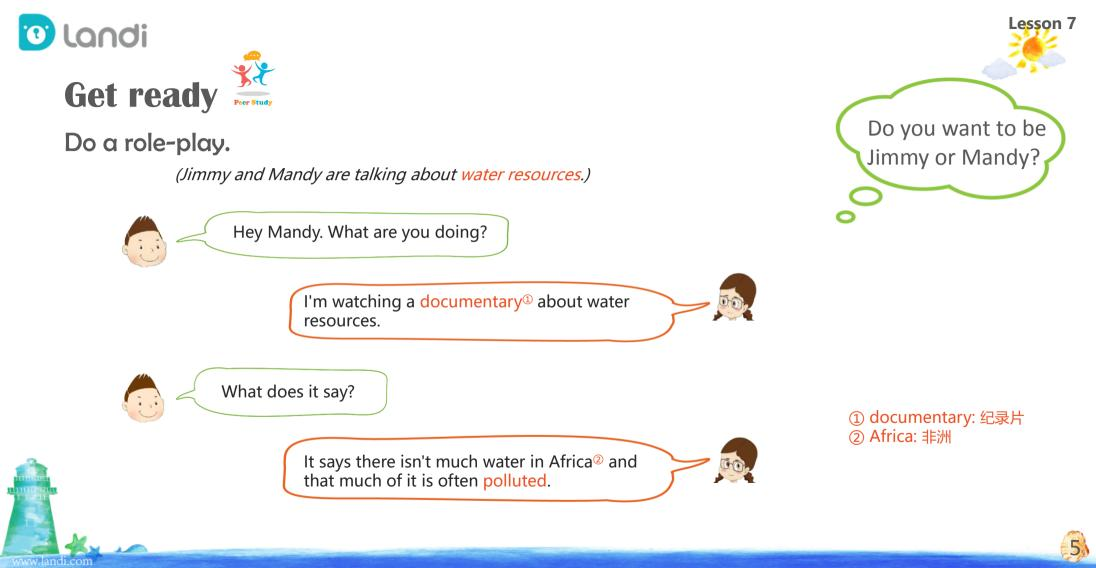
Get ready

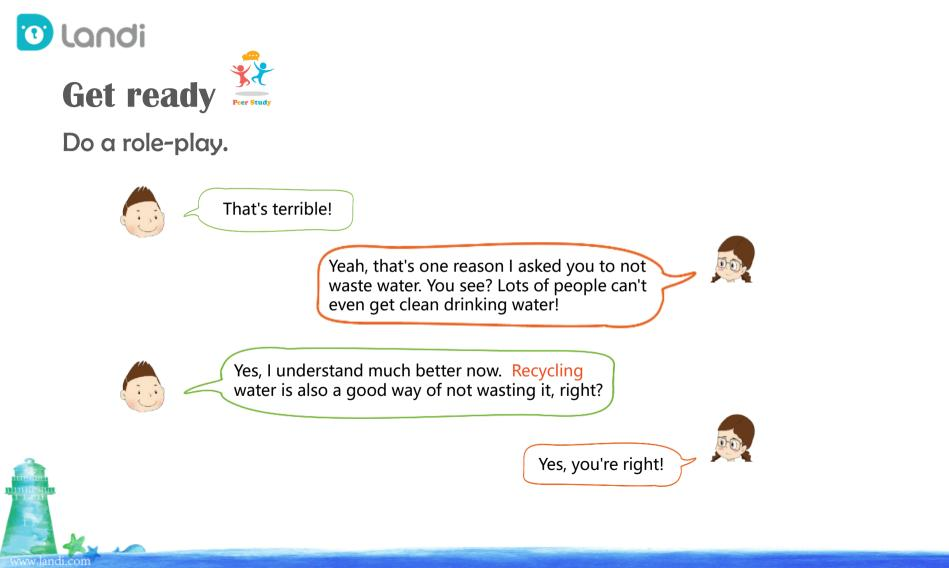
Watch a video.















Practice and make sentences.

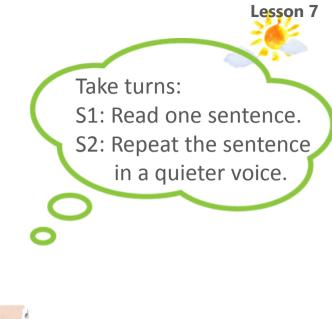


I'm watching a documentary about water resources.

be doing sth 正在做某事······



She's reading a book now.





Check here

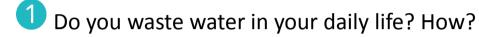
- 1. Is this true or false?
 - Mandy is reading a book about water resources.
 - 2 There's lot of water in Africa.
 - 3 Most of the water in Africa is clean.
 - 4 In Africa, lots of people can't even get clean drinking water. 💙
 - 5 Recycling water is a way of saving water. 🌖





Check here

2. Answer the following questions.



What are some good ways to use water wisely?

10



Lesson 7





Homework

- 1. Listen to the "Branch out" recording from Lesson 7 Part 2, then repeat it.
- 2. Think about it: why do we need to save water? Share your answer with your partner next class.







www.landi.com



